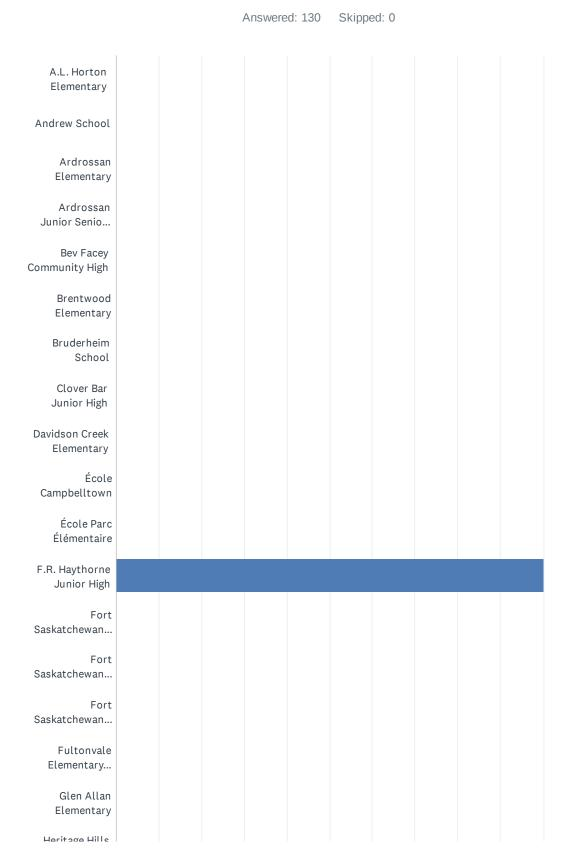
Q1 What school does your child currently attend?If you have more than one child attending an EIPS school or a child who attends classes at more than one school, complete this survey for each one.



i ici itage i iittə				
Elementary				
James Mowat Elementary				
Lakeland Ridge				
Lamont Elementary				
Lamont High				
Mills Haven Elementary				
Mundare School				
Next Step/Outreach				
Pine Street Elementary				
Rudolph Hennig Junior High				
Salisbury Composite High				
Sherwood Heights Juni				
SouthPointe School				
Strathcona Christian				
Strathcona Christian				
Uncas Elementary				
Vegreville Composite High				
Wes Hosford Elementary				
Westboro Elementary				
Win Ferguson Elementary				
Woodbridge Farms				

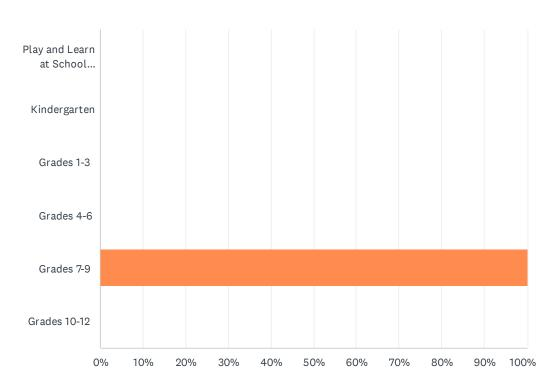
0% 10% 20% 30% 40% 50% 60% 70% 80% 90% 100%

ANSWER CHOICES	RESPONSES	
A.L. Horton Elementary	0.00%	0
Andrew School	0.00%	0
Ardrossan Elementary	0.00%	0
Ardrossan Junior Senior High	0.00%	0
Bev Facey Community High	0.00%	0
Brentwood Elementary	0.00%	0
Bruderheim School	0.00%	0
Clover Bar Junior High	0.00%	0
Davidson Creek Elementary	0.00%	0
École Campbelltown	0.00%	0
École Parc Élémentaire	0.00%	0
F.R. Haythorne Junior High	100.00%	130
Fort Saskatchewan Christian	0.00%	0
Fort Saskatchewan Elementary	0.00%	0
Fort Saskatchewan High	0.00%	0
Fultonvale Elementary Junior High	0.00%	0
Glen Allan Elementary	0.00%	0
Heritage Hills Elementary	0.00%	0
James Mowat Elementary	0.00%	0
Lakeland Ridge	0.00%	0
Lamont Elementary	0.00%	0
Lamont High	0.00%	0
Mills Haven Elementary	0.00%	0
Mundare School	0.00%	0
Next Step/Outreach	0.00%	0
Pine Street Elementary	0.00%	0
Rudolph Hennig Junior High	0.00%	0
Salisbury Composite High	0.00%	0
Sherwood Heights Junior High	0.00%	0
SouthPointe School	0.00%	0
Strathcona Christian Academy Elementary	0.00%	0
Strathcona Christian Academy Secondary	0.00%	0

Uncas Elementary	0.00%	0
Vegreville Composite High	0.00%	0
Wes Hosford Elementary	0.00%	0
Westboro Elementary	0.00%	0
Win Ferguson Elementary	0.00%	0
Woodbridge Farms Elementary	0.00%	0
TOTAL		130

#### Q2 What grade is your child currently in?

Answered: 130 Skipped: 0



ANSWER CHOICES	RESPONSES	
Play and Learn at School (PALS)	0.00%	0
Kindergarten	0.00%	0
Grades 1-3	0.00%	0
Grades 4-6	0.00%	0
Grades 7-9	100.00%	130
Grades 10-12	0.00%	0
TOTAL		130

# Q3 As a result of being in the Play and Learn at School (PALS) program, my child's demonstrating growth in their development.

Answered: 0 Skipped: 130

#### ▲ No matching responses.

ANSWER CHOICES	RESPONSES	
Strongly agree	0.00%	0
Agree	0.00%	0
Disagree	0.00%	0
Strongly disagree	0.00%	0
Don't know	0.00%	0
TOTAL		0

# Q4 As a result of being in the kindergarten program, my child's becoming ready to enter Grade 1.

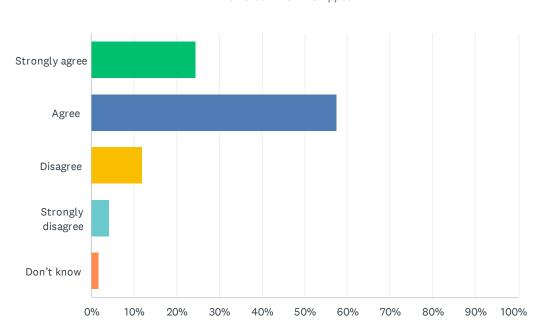
Answered: 0 Skipped: 130

#### ▲ No matching responses.

ANSWER CHOICES	RESPONSES	
Strongly agree	0.00%	0
Agree	0.00%	0
Disagree	0.00%	0
Strongly disagree	0.00%	0
Don't know	0.00%	0
TOTAL		0

#### Q5 My child's individual needs are met.

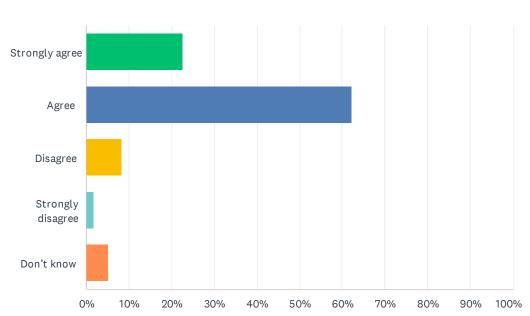




ANSWER CHOICES	RESPONSES	
Strongly agree	24.58%	29
Agree	57.63%	68
Disagree	11.86%	14
Strongly disagree	4.24%	5
Don't know	1.69%	2
TOTAL		118

#### Q6 My child's encouraged to do their best.

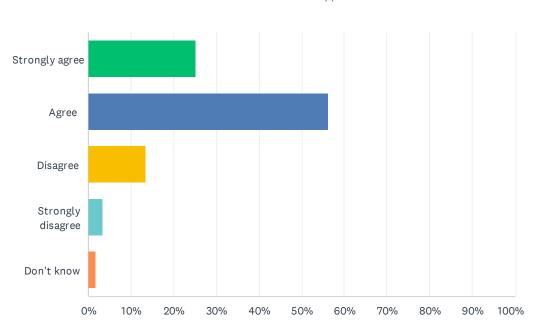




ANSWER CHOICES	RESPONSES	
Strongly agree	22.69%	27
Agree	62.18%	74
Disagree	8.40%	10
Strongly disagree	1.68%	2
Don't know	5.04%	6
TOTAL		119

#### Q7 My child's demonstrating growth in literacy.

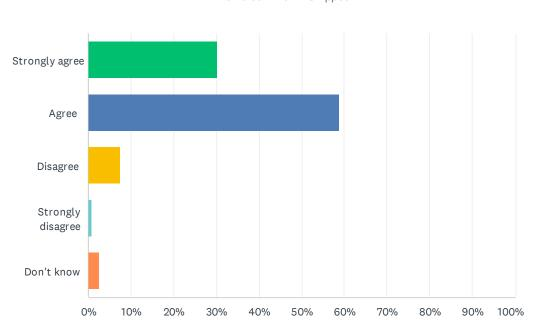




ANSWER CHOICES	RESPONSES	
Strongly agree	25.21%	30
Agree	56.30%	67
Disagree	13.45%	16
Strongly disagree	3.36%	4
Don't know	1.68%	2
TOTAL		119

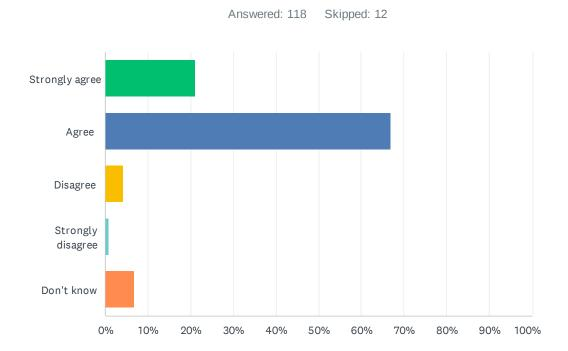
#### Q8 My child's demonstrating growth in numeracy.





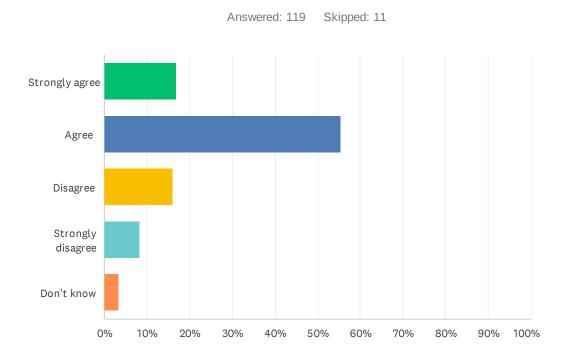
ANSWER CHOICES	RESPONSES	
Strongly agree	30.25%	36
Agree	58.82%	70
Disagree	7.56%	9
Strongly disagree	0.84%	1
Don't know	2.52%	3
TOTAL		119

# Q9 My child has an understanding of First Nations, Métis and Inuit culture and history.



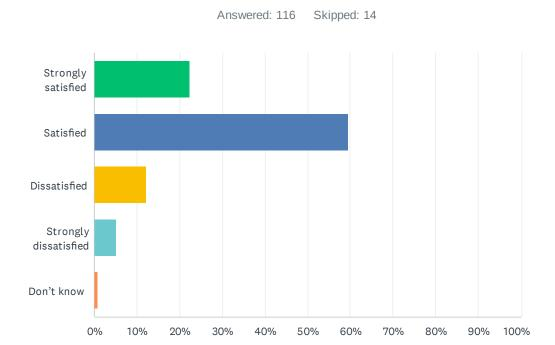
ANSWER CHOICES	RESPONSES	
Strongly agree	21.19%	25
Agree	66.95%	79
Disagree	4.24%	5
Strongly disagree	0.85%	1
Don't know	6.78%	8
TOTAL		118

### Q10 My child's learning the knowledge, skills and attitudes necessary to be successful in life.



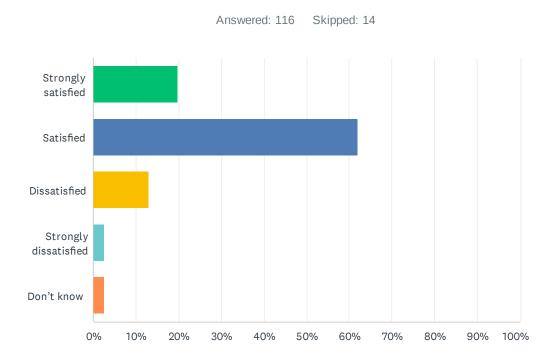
ANSWER CHOICES	RESPONSES	
Strongly agree	16.81%	20
Agree	55.46%	66
Disagree	15.97%	19
Strongly disagree	8.40%	10
Don't know	3.36%	4
TOTAL		119

# Q11 How satisfied are you with the quality of education your child's receiving at school?



ANSWER CHOICES	RESPONSES	
Strongly satisfied	22.41%	26
Satisfied	59.48%	69
Dissatisfied	12.07%	14
Strongly dissatisfied	5.17%	6
Don't know	0.86%	1
TOTAL		116

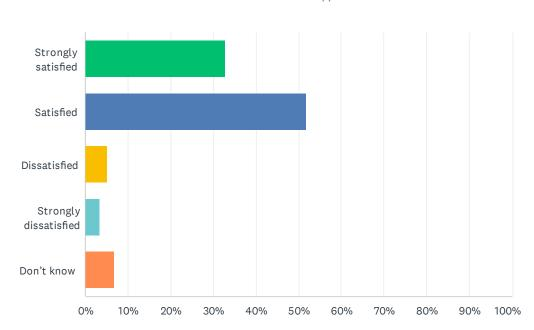
### Q12 How satisfied are you with the quality of teaching at your child's school?



ANSWER CHOICES	RESPONSES	
Strongly satisfied	19.83%	23
Satisfied	62.07%	72
Dissatisfied	12.93%	15
Strongly dissatisfied	2.59%	3
Don't know	2.59%	3
TOTAL		116

#### Q13 How satisfied are you with the leadership at your child's school?

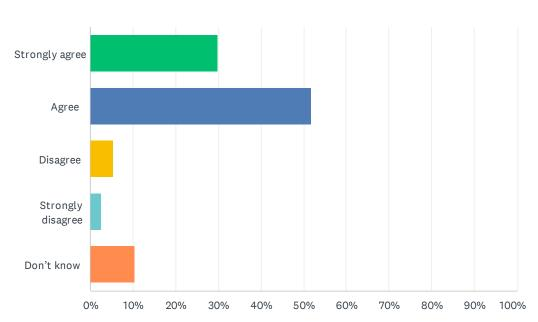




ANSWER CHOICES	RESPONSES	
Strongly satisfied	32.76%	38
Satisfied	51.72%	60
Dissatisfied	5.17%	6
Strongly dissatisfied	3.45%	4
Don't know	6.90%	8
TOTAL		116

# Q14 My child's school encourages my child to be a responsible, respectful and engaged citizen.

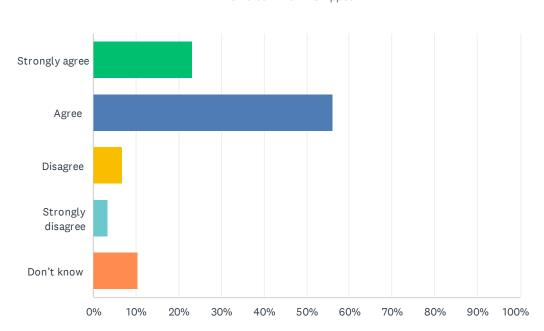




ANSWER CHOICES	RESPONSES	
Strongly agree	29.82%	34
Agree	51.75%	59
Disagree	5.26%	6
Strongly disagree	2.63%	3
Don't know	10.53%	12
TOTAL		114

#### Q15 School staff care about my child.

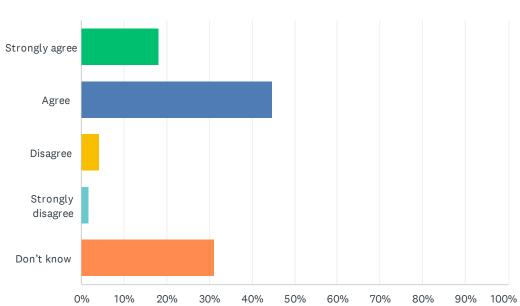




ANSWER CHOICES	RESPONSES	
Strongly agree	23.28%	27
Agree	56.03%	65
Disagree	6.90%	8
Strongly disagree	3.45%	4
Don't know	10.34%	12
TOTAL		116

#### Q16 My child's school handles discipline fairly and reasonably.

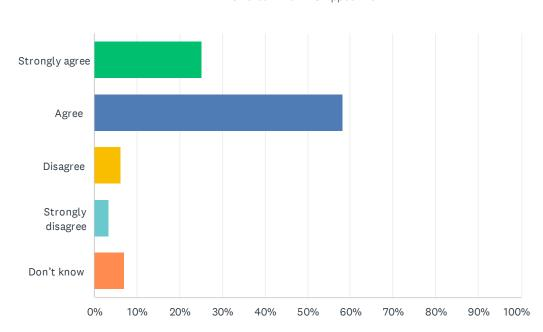




ANSWER CHOICES	RESPONSES	
Strongly agree	18.10%	21
Agree	44.83%	52
Disagree	4.31%	5
Strongly disagree	1.72%	2
Don't know	31.03%	36
TOTAL		116

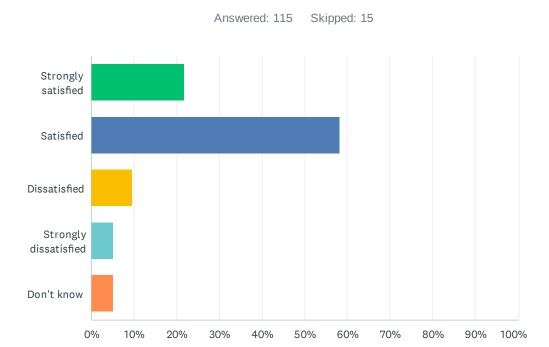
#### Q17 My child's school is safe.

Answered: 115 Skipped: 15



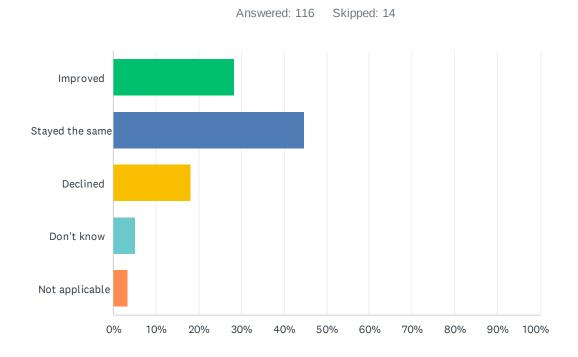
ANSWER CHOICES	RESPONSES	
Strongly agree	25.22%	29
Agree	58.26%	67
Disagree	6.09%	7
Strongly disagree	3.48%	4
Don't know	6.96%	8
TOTAL		115

# Q18 How satisfied are you with the resources available to support your child's learning?



ANSWER CHOICES	RESPONSES	
Strongly satisfied	21.74%	25
Satisfied	58.26%	67
Dissatisfied	9.57%	11
Strongly dissatisfied	5.22%	6
Don't know	5.22%	6
TOTAL		115

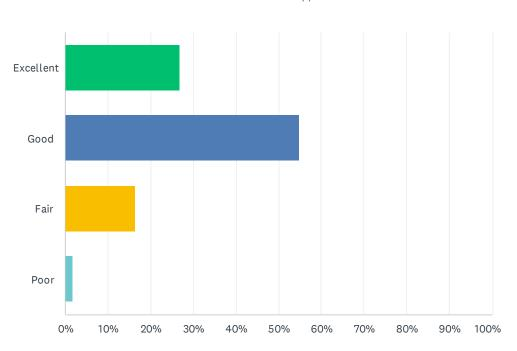
# Q19 In your opinion, has the quality of education your child's experienced improved, stayed the same or declined in the past three years?



ANSWER CHOICES	RESPONSES	
Improved	28.45%	33
Stayed the same	44.83%	52
Declined	18.10%	21
Don't know	5.17%	6
Not applicable	3.45%	4
TOTAL		116

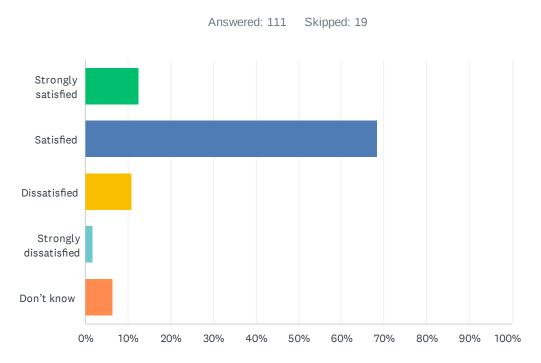
#### Q20 How do you rate the physical condition of your child's school?





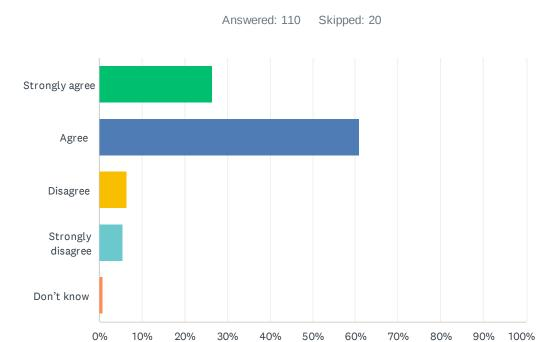
ANSWER CHOICES	RESPONSES	
Excellent	26.96%	31
Good	54.78%	63
Fair	16.52%	19
Poor	1.74%	2
TOTAL	1	.15

Q21 How satisfied are you with the opportunities provided to be involved in your child's education? Refer to the EIPS Parent Engagement overview for examples of involvement and engagement opportunities that help support student success.



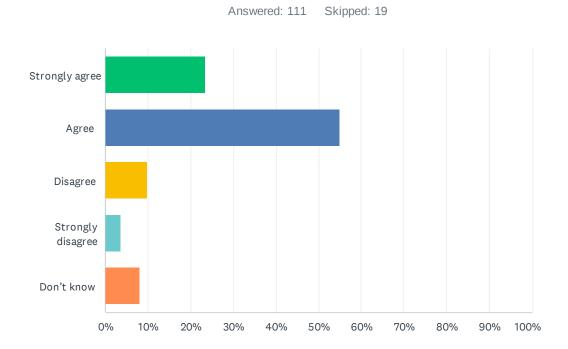
ANSWER CHOICES	RESPONSES
Strongly satisfied	12.61% 14
Satisfied	68.47% 76
Dissatisfied	10.81% 12
Strongly dissatisfied	1.80% 2
Don't know	6.31%
TOTAL	111

### Q22 The school keeps me informed about my child's progress and achievement.



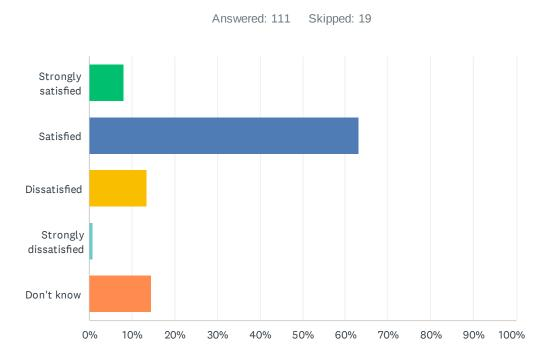
ANSWER CHOICES	RESPONSES	
Strongly agree	26.36%	29
Agree	60.91%	67
Disagree	6.36%	7
Strongly disagree	5.45%	6
Don't know	0.91%	1
TOTAL		110

#### Q23 There is open and honest communication within my child's school.



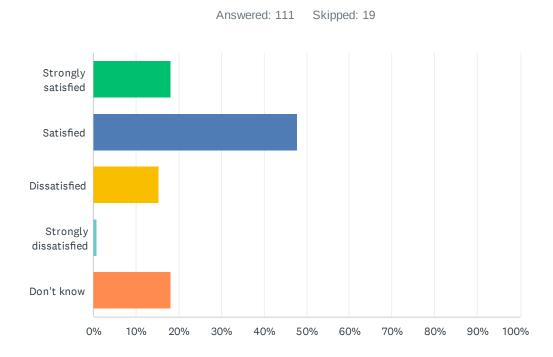
ANSWER CHOICES	RESPONSES	
Strongly agree	23.42%	26
Agree	54.95%	61
Disagree	9.91%	11
Strongly disagree	3.60%	4
Don't know	8.11%	9
TOTAL	1	L11

# Q24 How satisfied are you with the Division's commitment to engaging stakeholders—including parents and caregivers—about matters that affect decision-making and public education?



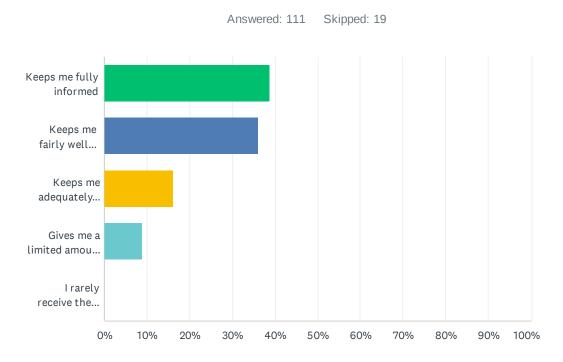
ANSWER CHOICES	RESPONSES	
Strongly satisfied	8.11%	9
Satisfied	63.06%	)
Dissatisfied	13.51%	5
Strongly dissatisfied	0.90%	L
Don't know	14.41%	3
TOTAL	111	L

# Q25 How satisfied are you with the Division's commitment to advocating for public education?



ANSWER CHOICES	RESPONSES	
Strongly satisfied	18.02%	20
Satisfied	47.75%	53
Dissatisfied	15.32%	17
Strongly dissatisfied	0.90%	1
Don't know	18.02%	20
TOTAL		111

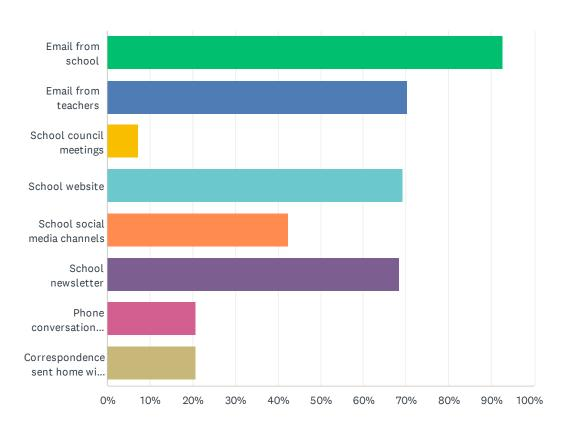
Q26 Elk Island Public Schools appreciates the opportunity to stay connected with parents about news, activities, programs and other matters of importance. What is your impression of the communication you receive from your child's school?



ANSWER CHOICES	RESPONSES	
Keeps me fully informed	38.74%	43
Keeps me fairly well informed	36.04%	40
Keeps me adequately informed	16.22%	18
Gives me a limited amount of information	9.01%	10
I rarely receive the information I need	0.00%	0
TOTAL		111

### Q27 Do you regularly make use of the following to keep up to date on school activities, programs, etc.? Check all that apply.

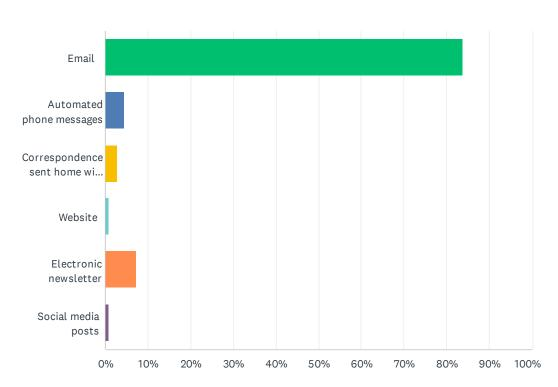




ANSWER CHOICES	RESPONSES	
Email from school	92.79%	103
Email from teachers	70.27%	78
School council meetings	7.21%	8
School website	69.37%	77
School social media channels	42.34%	47
School newsletter	68.47%	76
Phone conversations with the school or teachers	20.72%	23
Correspondence sent home with my child	20.72%	23
Total Respondents: 111		

## Q28 What is your most preferred method of communication from the school and Division?

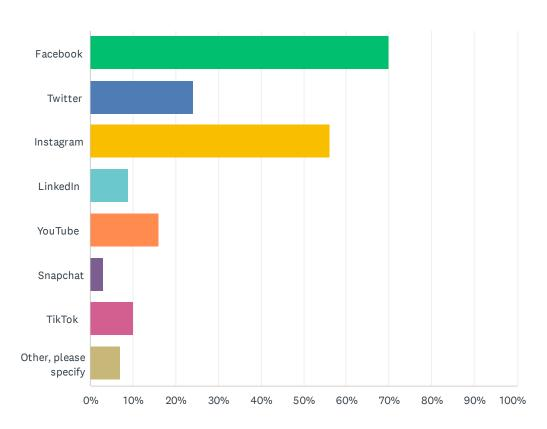




ANSWER CHOICES	RESPONSES	
Email	83.78%	93
Automated phone messages	4.50%	5
Correspondence sent home with my child	2.70%	3
Website	0.90%	1
Electronic newsletter	7.21%	8
Social media posts	0.90%	1
TOTAL		111

### Q29 The Division and schools often share news and information on social media. Which of the following platforms do you use? Check all that apply.





ANSWER CHOICES	RESPONSES	
Facebook	70.00%	70
Twitter	24.00%	24
Instagram	56.00%	56
LinkedIn	9.00%	9
YouTube	16.00%	16
Snapchat	3.00%	3
TikTok	10.00%	10
Other, please specify	7.00%	7
Total Respondents: 100		